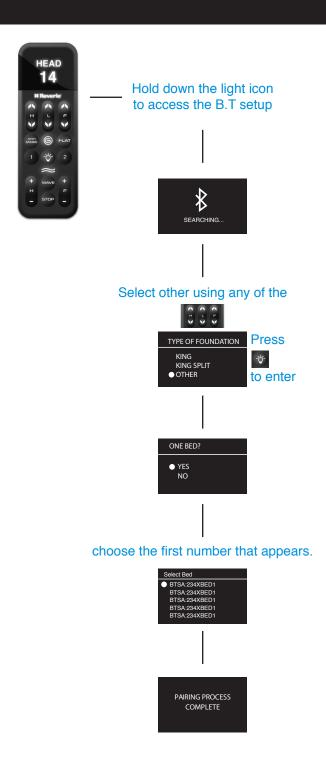
Pairing a Queen



Using the Remote

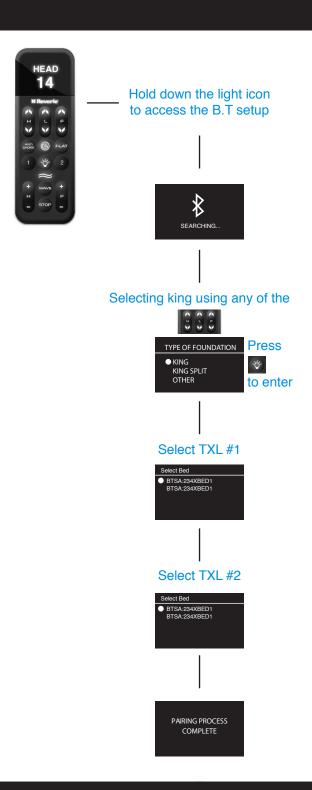
Sleep Mode

- To conserve energy the remote will go into "sleep mode."
- To wake the remote up press any button and wait 3 seconds for the remote to reconnect to the base.

Charging the Remote

- Use the Micro USB cord provided to charge the remote.
- A full charge will be reached in 4 hours.
- Battery life: 2-3 weeks for normal usage. 1 month in stand-by mode.
- For best results, charge every other day depending on use.

Pairing 2 TXLs to work in Tandem



Using the Remote

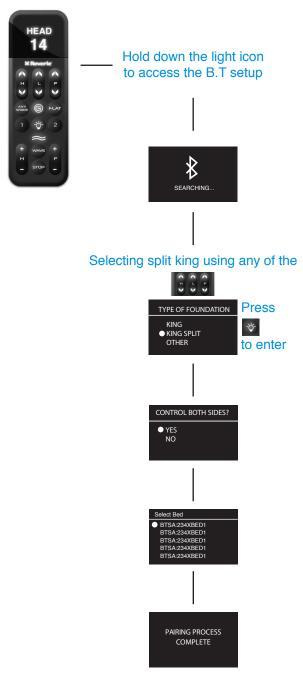
Sleep Mode

- To conserve energy the remote will go into "sleep mode."
- To wake the remote up press any button and wait 3 seconds for the remote to reconnect to the base.

Charging the Remote

- Use the Micro USB cord provided to charge the remote.
- A full charge will be reached in 4 hours.
- Battery life: 2-3 weeks for normal usage. 1 month in stand-by mode.
- For best results, charge every other day depending on use.

Pairing 2 TXLs to work independently



Repeat for base #2

Using the Remote

Sleep Mode

- To conserve energy the remote will go into "sleep mode."
- To wake the remote up press any button and wait 3 seconds for the remote to reconnect to the base.

Charging the Remote

- Use the Micro USB cord provided to charge the remote.
- A full charge will be reached in 4 hours.
- Battery life: 2-3 weeks for normal usage. 1 month in stand-by mode.
- For best results, charge every other day depending on use.